



# Meet the Planning Team



Xavier Calvez Project Sponsor




Becky Nash Project Owner



Taryn Presley Project Manager and Budget



Leo Vegoda Operating Plan



Kirsten Wattson IANA Budget



Jessica Castillo Project Coordinator



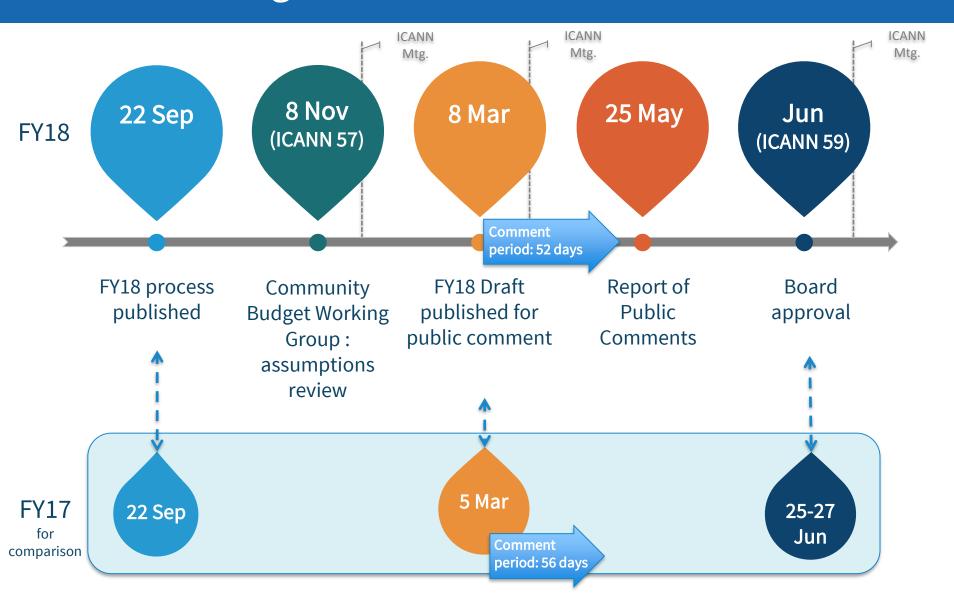
# Agenda

2 Introduction **Planning Process** Budget and 5-Yr Op Overview and Plan Update **Current Status** 4 5 6 How to Get Q&A **Next Steps** Involved





# FY18 Planning Process Overview and Timeline





### **Current Status**

### Draft 5-Yr Op Plan and FY18 Op Plan and Budget <u>published 8 Mar</u>

- 52-day public comment (8 Mar 28 Apr)
- Ask clarifying questions (as needed) by <u>19 Mar</u>
- Set up a meeting by <u>31 Mar</u> to be held in May to review your submitted comments (as needed)

### SO/AC Additional Budget Requests under review

- ~60 requests submitted by 6 SO/ACs
- Currently under review for recommendation to the Board
- ICANN Board approval (early May Board meeting)





# 5YOPU FY17 → FY18 Types of Changes

#### Strategic Plan

Objectives and Goals are defined in the Strategic Plan and remain unchanged



#### **Dependencies**

Dependencies updated to reflect completed work, events that have happened, and arising situations

#### **Portfolios**

Portfolios updated to reflect work that will be completed in FY17, work to be started in FY18, and refinements to work that will continue. This includes moving portfolios between goals following organizational changes.



#### **Phasing**

Phasing updated based on planned progress for FY17 and to give additional detail in FY18 and beyond

**KPIs** 

KPIs updated to reflect refinements in measurements based on a better understanding of success

#### Three high profile updates:

- PTI op plan incorporated into total ICANN op plan
- No IANA Stewardship Transition
- Reviews incorporated into Bylaws. Now called Specific Reviews.



### 5-Yr OP Update & FY18 ICANN Ops Budget Highlights



#### 5-year Operating Plan update

- Second update of Year 3 (FY18) of the 5-year Operating Plan.
- No major changes to baseline operations.
- IANA functions segregated in PTI.
- 2

#### **FY18 Budget balanced**

- Funding of \$142.8m
- Baseline expenses of \$142.8m
- No initiatives funded from Reserve Fund
- 3

#### Funding increases at a slower rate

- Funding forecast reaches \$142.8m, 5% above the FY17 forecast (\$135.9m).
- Slow down consistent with number of new TLDs in operations reaching its peak.

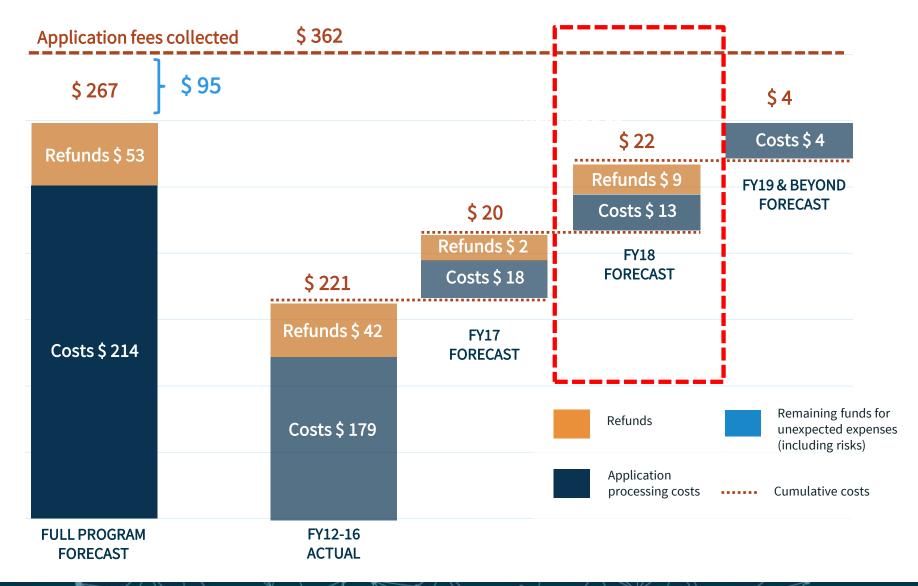


### **ICANN** Operations baseline expenses

 Baseline cash expenses of \$142.8M (excl. contingency) increase organically by about 5% over the FY17 forecast (\$130.4M), mainly driven by Personnel expenses.



# New gTLD Program – Multi-year Forecast





### New to the Process

- Caretaker budget
  - Community power to reject the strategic / operating plans and budget.
  - If the Board-approved OP&B is vetoed, caretaker budget replaces OP&B during veto resolution period.
- Unfunded Potential FY18 Activities
  - Include activities/expenses considered during budget development, but not included in the Draft FY18 OP&B.
  - Activities to be considered during FY18, based on priority and availability on funding.

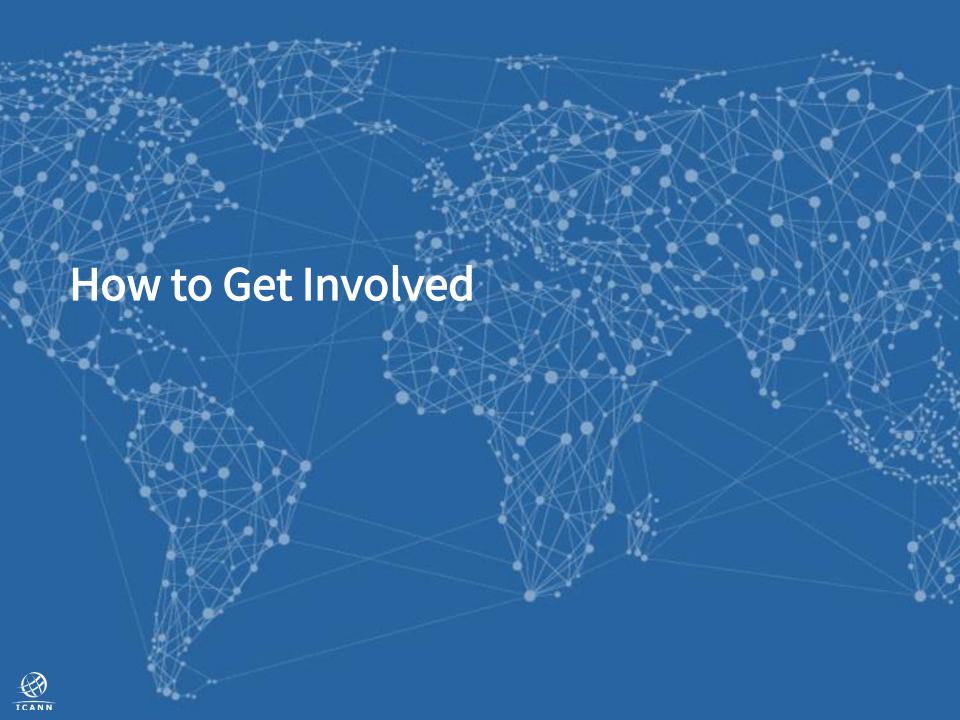




# Next Steps

Date	Who	Step
19 Mar	Community	Submit clarifying questions (as needed) on the draft 5-Yr Op Plan Update and FY18 Op Plan
31 Mar	Staff	Post responses to clarifying questions
31 Mar	Community	Set up a meeting with the planning team to review your submitted comments (as needed) by
05 Apr (est.)	BFC	BFC recommends Board approves SO/AC Additional Budget requests
28 Apr	Community	Public comment Period ends
05 May	Board	Board approves SO/AC Additional Budget requests (Board resolution)
25 May	Staff	Staff Report published
05 Jun (est.)	BFC	BFC reviews the final ICANN Budget and recommends Board approval
10 Jun (est.)	Staff	New Step: Publication to the community of the final FY18 OP & B intended for Board approval highlighting any changes from the Draft.
24 Jun (est.) ICANN 59	Board	Board approves final ICANN Budget





### How to Get Involved



# Thank You

Email: controller@icann.org



#### **Upcoming Sessions at ICANN 58**

**Budget Working Group** 

14 March 2017

5pm-8pm

MR 5 (Limited Space)

**Financial Accountability:** 

Operating Plan and Budget

16 March 2017

9am-1030am

Hall A3






Community Finance Email List How to subscribe?







# ICANN Org. Financial Reporting Structure





<sup>\*\*</sup> IANA Services includes ICANN's and PTI's IANA Expenses



# ICANN Ops Draft FY18 Financial Overview

FY18 Draft Budget				FY	17 Foreca	st <sup>(1)</sup>	Increase/(Decrease) vs. FY17 Forecast				
in Millions, USD	ICANN Ops	IANA	Total ICANN Ops	ICANN Ops	IANA	Total ICANN Ops	ICANN Ops	IANA	Total ICANN Ops	%	
Funding	\$142.8	\$0.0	\$142.8	\$135.9	\$0.0	\$135.9	\$6.9	\$0.0	\$6.9	5.1%	
Personnel	63.8	\$5.8	69.5	\$55.2	\$5.2	\$60.4	8.6	\$0.5	9.1	15%	
Travel & Meetings	17.0	0.6	17.6	17.6	\$0.4	18.0	(0.6)	0.2	(0.4)	-2%	
Professional Svcs.	26.1	1.5	27.6	25.9	1.3	27.2	0.1	0.2	0.4	1%	
Adminstration (2)	17.1	1.6	18.7	15.3	1.7	17.0	1.8	(0.1)	1.7	10%	
Capital	3.5	0.1	3.6	7.6	0.1	7.7	(4.1)	(0.0)	(4.1)	-53%	
Contingency (3)	5.3	0.5	5.8	0.0	0.0	0.0	5.3	0.5	5.8	n/a	
Baseline Cash Expenses	\$132.8	\$10.0	\$142.8	\$121.6	\$8.7	\$130.4	\$11.2	\$1.3	\$12.5	10%	
Increase/ (Decrease) to Net Assets	\$10.0	(\$10.0)	\$0.0	\$14.3	(\$8.7)	\$5.5	(\$4.2)	(\$1.3)	(\$5.5)	-100%	
Average Headcount	391.2	22.6	413.8	336.9	21.3	358.2	54.3	1.3	55.6	16%	

<sup>(1)</sup> FY17 Forecast excludes IANA Stewardship Transition travel and meetings, professional services, admin, and capital costs.



<sup>(2)</sup> ICANN Ops excludes Depreciation and Bad Debt of ~\$8M.

<sup>(3)</sup> FY17 activities covered by the contingency have been reported in the expense categories above based on the nature of the expense.

### 5.6. Total ICANN Financial Overview

FY18 Draft Budget			FY17 Forecast <sup>(1)</sup>			Increase/(Decrease) vs. FY17 Forecast						
Total	New aTLD*	ICANN Ora	Total	New aTLD*	ICANN Ora	Total	0/2	New aTLD	0/2	ICANN Org	%	
\$142.8	\$19.5	\$162.3	\$135.9	\$154.1	\$290.0	\$6.9	5.1%	(\$134.7)	-87.4%	(\$127.7)	-44.0%	
69.5	\$2.5	72.0	\$60.4	\$4.6	\$65.0	9.1	15%	(\$2.1)	-45%	7.1	11%	
17.6	0.7	18.3	18.0	\$1.0	19.0	(0.4)	-2%	(0.3)	-32%	(0.7)	-4%	
27.6	7.0	34.6	27.2	11.4	38.6	0.4	1%	(4.4)	-39%	(4.0)	-10%	
18.7	0.7	19.3	17.0	1.1	18.1	1.7	10%	(0.4)	-37%	1.3	7%	
3.6	0.0	3.6	7.7	0.0	7.7	(4.1)	-53%	0.0	n/a	(4.1)	-53%	
5.8	0.0	5.8	0.0	0.0	0.0	5.8	n/a	0.0	n/a	5.8	n/a	
\$142.8	\$10.9	\$153.7	\$130.4	\$18.0	\$148.3	\$12.5	10%	(\$7.1)	-40%	\$5.3	4%	
\$0.0	\$8.6	\$8.6	\$5.5	\$136.2	\$141.7	(\$5.5)	-100%	(\$127.5)	-94%	(\$133.1)	-94%	
413.8	0.0	413.8	358.2	9.0	367.2	55.6	16%	(9.0)	-100%	46.6	13%	
	Total ICANN Ops  \$142.8  69.5 17.6 27.6 18.7 3.6 5.8  \$142.8	Total ICANN Ops         New gTLD*           \$142.8         \$19.5           69.5         \$2.5           17.6         0.7           27.6         7.0           18.7         0.7           3.6         0.0           5.8         0.0           \$142.8         \$10.9           \$0.0         \$8.6	Total ICANN Ops         New gTLD*         ICANN Org.           \$142.8         \$19.5         \$162.3           69.5         \$2.5         72.0           17.6         0.7         18.3           27.6         7.0         34.6           18.7         0.7         19.3           3.6         0.0         3.6           5.8         0.0         5.8           \$142.8         \$10.9         \$153.7           \$0.0         \$8.6         \$8.6	Total ICANN Ops         New gTLD*         ICANN Ops         Total ICANN Ops           \$142.8         \$19.5         \$162.3         \$135.9           69.5         \$2.5         72.0         \$60.4           17.6         0.7         18.3         18.0           27.6         7.0         34.6         27.2           18.7         0.7         19.3         17.0           3.6         0.0         3.6         7.7           5.8         0.0         5.8         0.0           \$142.8         \$10.9         \$153.7         \$130.4           \$0.0         \$8.6         \$8.6         \$5.5	Total ICANN Ops         New gTLD*         ICANN Ops         Total ICANN Ops         New gTLD*           \$142.8         \$19.5         \$162.3         \$135.9         \$154.1           69.5         \$2.5         72.0         \$60.4         \$4.6           17.6         0.7         18.3         18.0         \$1.0           27.6         7.0         34.6         27.2         11.4           18.7         0.7         19.3         17.0         1.1           3.6         0.0         3.6         7.7         0.0           5.8         0.0         5.8         0.0         0.0           \$142.8         \$10.9         \$153.7         \$130.4         \$18.0           \$0.0         \$8.6         \$8.6         \$5.5         \$136.2	Total ICANN Ops         New gTLD*         ICANN Ops         ICANN Ops	Total ICANN Ops         New gTLD*         ICANN Ops         Total ICANN Ops         ICANN Ops         ICANN Ops         \$142.8         \$19.5         \$162.3         \$135.9         \$154.1         \$290.0         \$6.9           69.5         \$2.5         72.0         \$60.4         \$4.6         \$65.0         9.1           17.6         0.7         18.3         18.0         \$1.0         19.0         (0.4)           27.6         7.0         34.6         27.2         11.4         38.6         0.4           18.7         0.7         19.3         17.0         1.1         18.1         1.7           3.6         0.0         3.6         7.7         0.0         7.7         (4.1)           5.8         0.0         5.8         0.0         0.0         0.0         5.8           \$142.8         \$10.9         \$153.7         \$130.4         \$18.0         \$148.3         \$12.5           \$0.0         \$8.6         \$8.6         \$5.5         \$136.2         \$141.7         (\$5.5)	Total ICANN Ops         New gTLD*         ICANN Ops         Mew gTLD*         ICANN Ops         Mex gTLD*         Mex gTLD*	Total ICANN Ops         New ICANN Ops         ICANN Ops         ICANN Ops         ICANN Ops         ICANN Ops         ICANN Ops         Mew gTLD           \$142.8         \$19.5         \$162.3         \$135.9         \$154.1         \$290.0         \$6.9         5.1%         (\$134.7)           69.5         \$2.5         72.0         \$60.4         \$4.6         \$65.0         9.1         15%         (\$2.1)           17.6         0.7         18.3         18.0         \$1.0         19.0         (0.4)         -2%         (0.3)           27.6         7.0         34.6         27.2         11.4         38.6         0.4         1%         (4.4)           18.7         0.7         19.3         17.0         1.1         18.1         1.7         10%         (0.4)           3.6         0.0         3.6         7.7         0.0         7.7         (4.1)         -53%         0.0           5.8         0.0         5.8         0.0         0.0         5.8         n/a         0.0           \$142.8         \$10.9         \$153.7         \$130.4         \$18.0         \$148.3         \$12.5         10%         (\$7.1)	Total ICANN Ops         New gTLD*         ICANN Ops         Total ICANN Ops         New gTLD*         ICANN Ops         Total ICANN Ops         New gTLD         New gTLD	Total ICANN Ops         New ICANN Ops         ICANN Ops         ICANN Ops         ICANN Ops         ICANN Ops         Total ICANN Ops         New gTLD         New QTLD         ICANN Ops           \$142.8         \$19.5         \$162.3         \$135.9         \$154.1         \$290.0         \$6.9         5.1%         (\$134.7)         -87.4%         (\$127.7)           69.5         \$2.5         72.0         \$60.4         \$4.6         \$65.0         9.1         15%         (\$2.1)         -45%         7.1           17.6         0.7         18.3         18.0         \$1.0         19.0         (0.4)         -2%         (0.3)         -32%         (0.7)           27.6         7.0         34.6         27.2         11.4         38.6         0.4         1%         (4.4)         -39%         (4.0)           18.7         0.7         19.3         17.0         1.1         18.1         1.7         10%         (0.4)         -37%         1.3           3.6         0.0         3.6         7.7         0.0         7.7         (4.1)         -53%         0.0         n/a         (4.1)           5.8         0.0         5.8         0.0         0.0         5.8         10%	

<sup>(1)</sup> FY17 Forecast excludes IANA Stewardship Transition travel and meetings, professional services, admin, and capital costs.



<sup>(2)</sup> ICANN Ops excludes Depreciation and Bad Debt of ~\$8M.

<sup>(3)</sup> FY17 activities covered by the contingency have been reported in the expense categories above based on the nature of the expense.

## 4.1. PTI and IANA Budget

FY18 IANA Budget in Millions, USD	IANA Services FY18 Budget
PTI Operations IANA Budget	\$9.6
RZMA (Operating Expense) (a)	\$0.3
Capital (b)	\$0.1
Subtotal	\$0.4
TOTAL IANA BUDGET	\$10.0

- (a) RZMA = Root Zone Maintainer Agreement for \$300K per Year. This is funded by ICANN Operations
- (b) Capital for IANA for IT systems maintenance
- PTI FY18 OP&B adopted by the PTI Board on 27 January 2017.
- ICANN received as input into the FY18 IANA Budget which is subject to the empowered community veto process
- The IANA Budget is included in the Caretaker Budget should a veto process be triggered



### 5.7. Total ICANN Cash Flows - FY18

Cash Flow Statement	For the Year Ended 6/30/2018									
In Millions, US dollars	Operating Fund		eserve Fund	NgTLD	Auction Proceeds	Total				
Funds Under Management - June 30, 2017	\$ 46.0	\$	57.4	\$ 123.7	\$ 233.0	\$ 460.1				
Collected/ (refunded) from contracted parties Auction Proceeds	141.3			(9.0)		132.3				
Paid to vendors, net of reimbursement Paid to employees, net of reimbursement	(62.8) (70.9)			(8.3) (2.5)		(71.2) (73.4)				
Reimbursement from Reserve Fund - IANA Transition Project Costs (1)	\$ 4.5	\$	(4.5)			-				
Historical Development Costs	2.0			(2.0)		-				
Capital expenditures	(3.6)			-		(3.6)				
Change in investment market value	1.2			0.3	0.5	1.9				
Funds Under Management - June 30, 2018	\$ 57.7	\$	53.0	\$ 102.0	\$ 233.5	\$ 446.1				

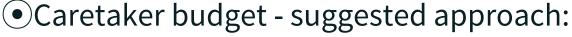
<sup>(1)</sup> The IANA Transition Project Costs are reimbursed from the Reserve Fund every six months for the previous six months of expenses. The FY18 impact represents the project expense for H2 FY17 (January through July ).



# 4.2. Caretaker budget

### •Reminder:

- Community power to reject the strategic / operating plans and budget.
- If the Board-approved OP&B is vetoed, caretaker budget replaces OP&B during veto resolution period.



- Basis: approved budget
- Less: new positions to be suspended (from date of veto to end of veto period)
- Less: 10% of Travel/Meeting and Professional Services
- Less: expenses that triggered the veto.



REJECT BUDGET OR STRATEGIC/ OPERATING PLAN



### 5.4. Unfunded Potential FY18 Activities

- Include activities/expenses considered during budget development, but not included in the Draft FY18 OP&B.
- Activities to be considered during FY18, based on priority and availability on funding.
- List of activities is evolving and may change as additional information becomes available.

	Name	FY18	Total Expenses	Annual recurring	Estimated Start Date	Estimated End Date
Operations	Internal Controls Audit function	\$0.4	n/a	\$0.5	n/a	n/a
Comms/LS	Comms/Language Services	\$0.2	\$0.2		Jul-17	Jun-18
MSSI	Reviews support	\$0.2	\$0.2		Jul-17	Jun-18
GSE	SSR capacity building and additional headcount	\$0.4	\$0.4	\$0.3	Jul-17	Jun-18
Meetings	Additional Meetings headcount	\$0.2	n/a	\$0.2	n/a	n/a
Legal	Additional Legal resources	\$0.3	n/a	\$0.3	n/a	n/a
Legal	Additional defense resources	\$1.0	\$1.0		Jul-17	Jun-18
Finance	Additional business analysis	\$0.2	n/a	\$0.2	n/a	n/a
Contractual Compliance	Additional professional services	\$0.1	\$0.1		Jul-17	Jun-18
Comms/LS	Comms	\$0.4	\$0.4	\$0.4	Jul-17	ongoing
Comms/LS	Comms	\$0.2	\$0.2	\$0.2	Jul-17	ongoing
Policy Development Support	Document Production Pilot Support	\$0.1	\$0.1		Jul-17	Dec-17
Community Travel Support	Community Regional Outreach program	\$0.1	\$0.2		Jul-17	Jun-18
Policy Development Support	Additional professional services	\$0.1	\$0.1			
Government Engagement	Additional professional services (engagement - capacity building)	\$0.3	\$0.3		Jul-17	Jun-18
	Sub-total	\$3.9	\$3.0	\$2.0		

